### GRUPPO SNNP40IO IMI

# Morgan Stanley Southern European Banking Conference

Madrid - 10 April, 2003

GRUPPO SNNP4010 IMI

#### **Disclaimer:**

As in most presentations, the following discussion contains forward looking statments, and our actual results may differ from those discussed here. Additional information concerning factors that could cause such a difference can be found in our annual report and other publicly disclosed financial reports.

GRUPPO SNNP4010 IMI

#### **AGENDA**

- ✓ 2002 Results
- Group strategy
- Financial targets and results to date

#### P&L EXTRACT 2002

€ MM	2002	2001 Pro forma	% change
Net interest income	3,773	3,959	-4.7
Net commissions	2,809	3,056	-8.1
Net interest and other banking income	7,160	7,543	-5.1
Administrative costs	(4,648)	(4,647)	+0.0
Operating income	2,360	2,770	-14.8

#### PRESSURE ON REVENUES

■ Fall in average euribor: 95pb

Market performance effect

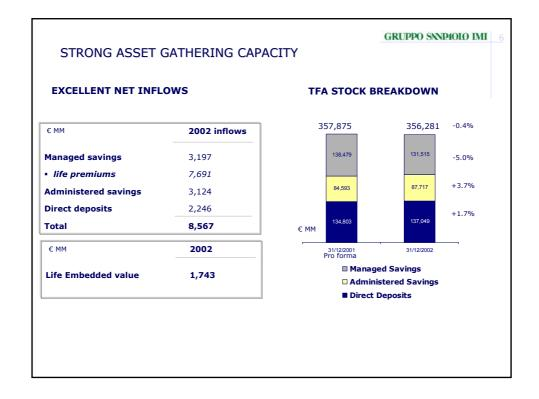
▶MSI global index: -21.7%

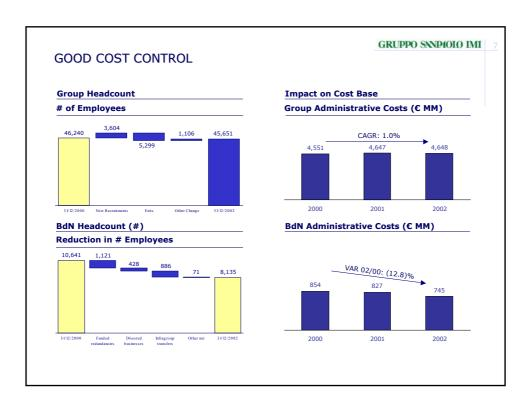
#### PRESSURE ON COSTS

■ New labour contract +3.8%

Integration costs

#### GRUPPO SNNP4010 IMI POSITIVE OPERATING TRENDS IN LENDING SELECTIVE LOAN GROWTH Flows 2002 Change 2002/2001 € MM Sanpaolo Network 4,204 +10.8% Cardine 1,155 +4.9% Banca OPI 1,451 +10.9% **Consumer Banking** 286 +8.7% 740 +25.5% Leasing Banco di Napoli -2,473 -15.7% **Large Domestic Groups** -574 -5.7% International -8.2% -836 Others -1,307 -38.3% Total 2,646 +2.2%





			GRUPPO SNNP4010 IMI
P&L EXTRACT 2002			
€ MM	2002	2001 Pro forma	% change
Net adjustments and provisions	-1,426	-1,007	+41.6
Income before extraordinary items	722	1,591	-54.6
Net extraordinary income	296	414	-28.5
Net income	889	1,376	-35.4
✓ Ordinary income hit by extraordinary write downs on financials assets		Adjustment	Book value p.s. (as of 31/12/02)
Wite downs on manerals assess	Financial assets		
✓ Extraordinary income 28% lower	FIAT	82 € MM	8.7 €
,	SCH	399 € MM	6.5 €
√ Tax rate worsened both by higher incidence of IRAP and write down of SCH	Н		
✓ Reserve for general banking risks (364 € MM) used to offset extraordinary elements	ε		

significant fiscal benefit to reserves from Banco di Napoli merger (250  $\in$  MM)

#### GRUPPO SNIPAOIO IMI

#### MAINTAINING GOOD ASSET QUALITY AND ADEQUATE COVERAGE RATIOS

€ MM		2002		
	Gross exposure	Total adjustments	Net exposure	Coverage
Doubtful loans	6,447	3,607	2,840	
Non-performing loans	4,294	2,960	1,334	68.9%
<ul> <li>Problem loans</li> </ul>	1,767	565	1,202	31.9%
Performing loans	124,854	1,064 (*)	123,861	0.9% (*)
Total loans	131,301	4,600	126,701	

	2002	2001
NPL'S ratio	1.1%	1.1%
Watchlist ratio	1.1%	1.2%

(\*) Includes 71 € MM of reserve for credit risks

#### GRUPPO SNNP4010 IMI

#### FORWARD LOOKING PROVISIONING POLICY

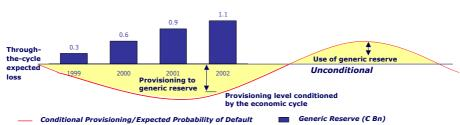
#### Guidelines

- Since the merger the Group has adopted a forward looking provisioning policy in line with best international practice
- Enabling fair distribution of the cost of risk and not penalising shareholders in a more challenging economic scenario

#### **Key Data**

- Generic reserves are now over €1.1 Bn which represents around 90 bps of the performing loan portfolio
- Increase in credit provisioning (+12%), including generic reserve to bring Cardine into the Group model

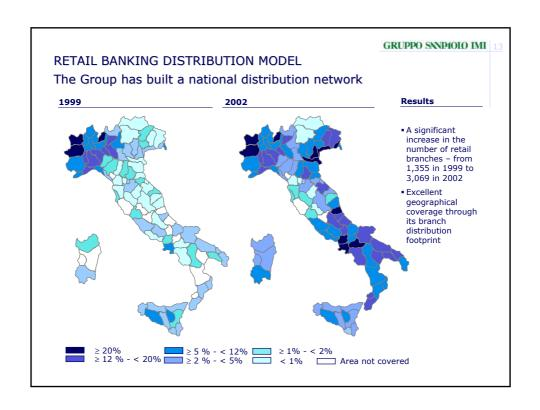
#### **Protection from Forward Looking Provisioning Policy**

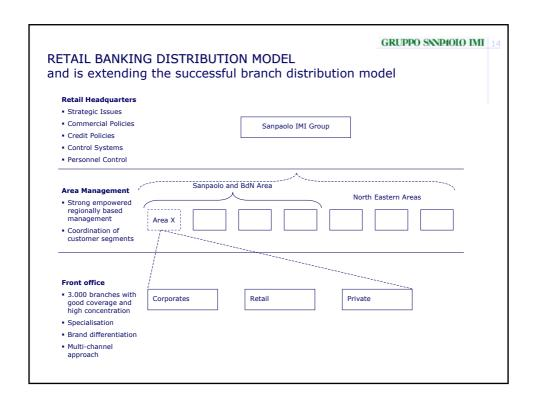


#### **AGENDA**

- 2002 Results
- √ Group strategy
- Financial targets and results to date

#### GRUPPO SNIPAOIO IMI GROUP STRATEGY HAS BEEN FOCUSED ON BUILDING CORE DOMESTIC BANKING ASSETS 2002 Capital allocated to business areas Results • An increase in capital allocated to the retail business • An increase in the contribution from retail banking to the revenue ■ PFS ■ International • An increase in the customer base and an improvement in its geographical distribution 2002 **Net Income** Customer Base (# of customers) -217 40 1999 2002 125 889 830 Total 4.5MM 7.0MM SME 70,000 150,000





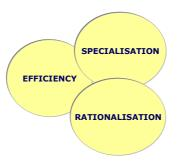
#### GRUPPO SNNP4010 IMI

#### RETAIL BANKING DISTRIBUTION MODEL

Which enables specialization, efficiency and rationalization

#### **EFFICIENCY**

- Improving operating efficiency through the reorganization of business processes including full direct banking services
- Strong empowered local coordination of front office business by area management structures

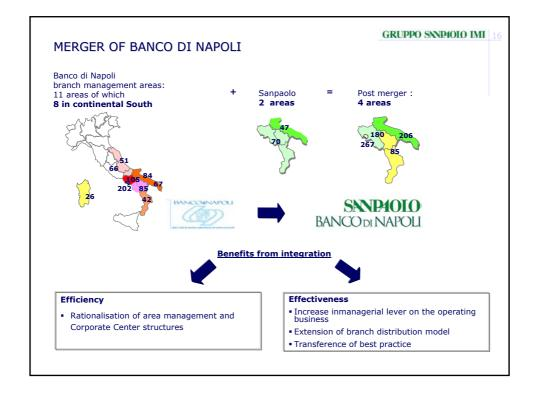


#### **SPECIALISATION**

- Branch specialisation by customer segmentation enables more effective commercial approach
- Specialisation of professional role enables high service level

#### RATIONALISATION

- Single branch network enabling the rationalisation of headquarters and area managers structures
- Single operating platform reduces organizational overlaps



### RETAIL BANKING DISTRIBUTION MODEL Confirming the implementation time table

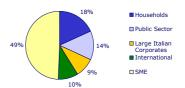
Steps	Deadlines
Banco di Napoli Merger	31/12/2002
Rationalisation of SP & BdN Areas	31/12/2002
<ul> <li>Former BdN branches on SP system</li> </ul>	03/06/2003
First Cardine Bank to move on Sanpaolo IT operating platform	30/09/2003
Integration of Cardine Finanziaria	31/12/2003
<ul> <li>Completion of migration of Cardine banks on Sanpaolo IT operating platform</li> </ul>	01/07/2004

#### GRUPPO SNIPIOIO IMI 18

#### A CONSERVATIVE AND BALANCED APPROACH TO LOAN GROWTH

### 

#### 2002 Loan Book Breakdown (%)



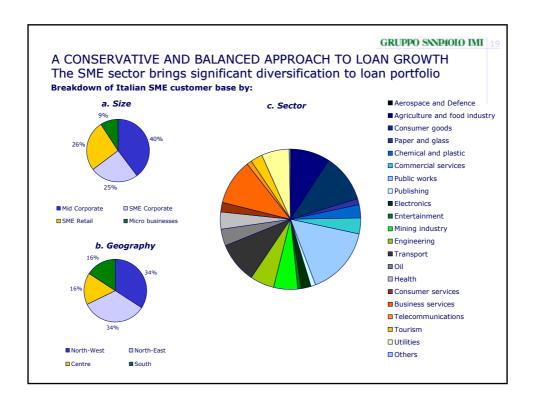
#### 1999 - 2002 refocusing of the loan book

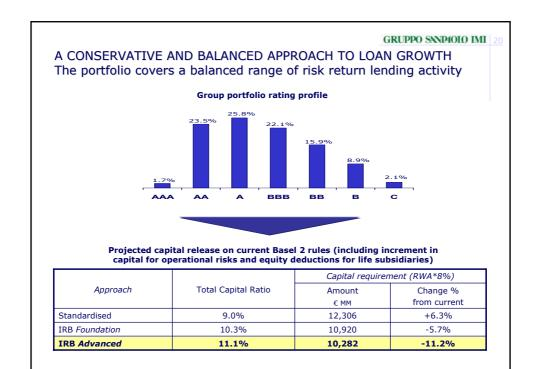
- Focus on increasing risk adjusted profitability in SME lending
- Refocusing of the loan book to increase capital allocation to SME and retail segments
- Reduction of BdN large corporates exposures and disposal of BdN overseas activities
- Rebalance of international exposure
- Reduction of concentration in the portfolio

#### (1) Average growth rate except for 2000 (year end)

#### 2003 - 2005 growing a refocusing loan book

- Exploit the Group's strong market positioning in fast growing specialist markets
  - ▶ Retail mortgages
  - ▶ Public sector and Infrastructure financing
  - ▶ Consumer finance
- Develop our large and diversified SME customer base

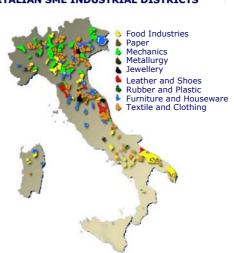




## A CONSERVATIVE AND BALANCED APPROACH TO LOAN GROWTH Strengths of Italian SME sector


#### **ITALIAN SME INDUSTRIAL DISTRICTS**

- Family businesses financially supported by significant household savings
- More flexible labour market conditions
- Geographically organised into sectorspecialised industrial districts



## A CONSERVATIVE AND BALANCED APPROACH TO LOAN GROWTH Reducing risk in SME lending

- ✓ Local presence and concentrated branch coverage
- ✓ Proven risk management tools
- ✓ Access to on and off balance sheet assets

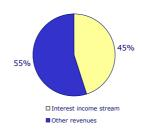


#### A CONSERVATIVE AND BALANCED APPROACH TO LOAN GROWTH Increasing returns in SME lending

Increasing the value of the relationship to the Group and to the customers by :

- Enhancing the service level through a specialized network of 130 branches and 56 teams all staffed with dedicated professionals
- Leveraging risk management skills and introducing Basel II pricing models ahead of competitors enabling optimal risk pricing
- Improving the service role by offering a broader range of value added products

#### Sanpaolo Network SME revenues



#### GRUPPO SNNP4010 IMI

### STRONG COMPETITIVE POSITIONING IN AUM Improving despite difficult market conditions

€ MM Stoc		ck	Change 02/01	Market	share	Ranking	
	2001	2002		2001	2002	2002	
Mutual funds	107,742	94.918	-11.9	18.9%	21.3% (1)	1° (1)	
Bancassurance	20,039	27,154	+35.5	9.7%	11.6% (2)	1°	
Management portfoli	io 10,698	9,443	-11.7	12.1%	10.5% <sup>(3)</sup>	n.a.	

- As of January 2003 with Eptaconsors (1)
- (2) Group and networks technical reserves market share
- (3) Group and networks market share

## STRONG COMPETITIVE POSITIONING IN AUM Powerfully placed distribution channels

#### Drivers to growth in AUM

- √ High savings ratios
- ✓ Developing pension gap
- ✓ Long term investment needs

#### **Group distribution**

- ✓ Branches: ~3,000
- 2° Ranking in Italy
- ✓ PFS: ~5,000 1° Ranking in Italy

#### **Group guidelines**

- ✓ Increase the service level across all the franchises
- ✓ Increase the level of intermediation in customer asset management by introducing the role of financial advisors in the new networks
- Align asset allocation to meet customers' longer term savings needs through a comprehensive product range

#### GRUPPO SNNP4010 IMI

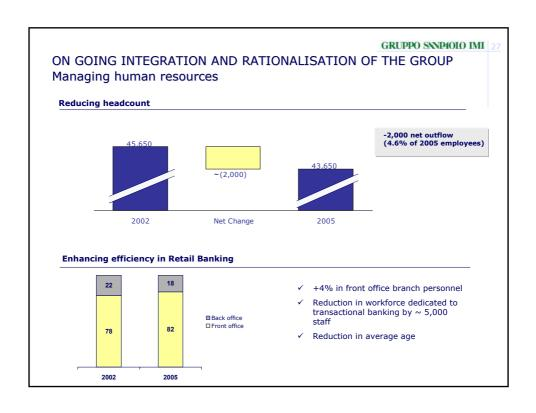
## ON GOING INTEGRATION AND RATIONALISATION OF THE GROUP Further significant steps taken in the last few months


#### **Initiatives**

- ✓ Centralisation of corporate functions
- ✓ Rationalisation of business portfolio

#### **Key actions**

- Tresury, IT systems, logistics, "buyer unico"
- Selling of 50% stake in Finconsumo to SCH and concentration of activity in Finemiro
- Concentration of all public authority lending in Banca OPI
- Integration of all private equity activities into a single company
- Merger of Leasing businesses
- Holding company for foreign banking shareholdings and Public Offer for Inter-Europa Bank shares
- Public Offer for all the shares of Banca Popolare dell'Adriatico to obtain total control and delisting
- Merger of Banca Agricola Cerea into Cassa di Risparmio di Padova e Rovigo
- Increasing the stake in Cassa dei Risparmi di Forlì from 21% to 29.7%





GRUPPO SNIPAOIO IMI 29

#### **AGENDA**

- 2002 Results
- Group strategy
- ✓ Financial targets and results to date

#### GRUPPO SNIPPOIO IMI 30 OPERATIVE TRENDS IN 2003 REMAIN POSITIVE € MM Aggregate YE2002 2003 2003 2003 2003 Inflows Performance YTD (\*) budget AFI 356,281 +3,153 381,100 AUM 131,515 +2,972 -2,369 +603 143,400 - Life assurance 27,154 -618 +1,311 +693 - Mutual funds 94,918 +1,769 -1,792 -23 Loans 126,701 129,000 +2,147

#### IN A CHALLENGING BUSINESS ENVIRONMENT

Aggregate	Assumptions 03	YTD (*)	
GDP	1.5%	-	
Comit Global	8.0%	-2.2%	
AUM Performance effect	+3.0%	-1.8%	
Loans	+5.5%	+6.6%	
Deposits	+4.5%	+5.3%	

(\*) As of end February

